

# École AGNES DAVIDSON SCHOOL

# December, 2020

## **Dates to Remember**

- 1-17 Angel Tree Toy Drive Campaign
- 4 Digital Report cards released at 1pm (Gr. 1-5)
- 4 Aggie's Brew Cut Off
- 8 LOTG el Greco Restaurant
- 14 Pajama Day
- 14-18 Classroom Carols
- 15 Tinsel Tuesday (wear gold, silver all things SPARKLY)
- 16 Red and Green Day
- 17 Hat/Headband Day
- 17 Aggie's Jingle Jangle Jamboree
- 18 Sweater Day
- 21 Winter Break Begins

# Angel Tree Toy Drive



We are excited to be partnering with Lethbridge Family Services and the Angel Tree Christmas Campaign to support local families this holiday season. Please send your child with NEW, unwrapped toys, puzzles, art supplies, books, craft and more!!!!!

We are grateful to be able to support this local agency.

# **School Fees**

Grade 1-5 Agenda Fees <u>School</u> are now overdue. Please go to School Cash Online and pay your fees.

# Leaving Early From School?

The student pickup process is a little different this year.

Here is the process to hopefully speed things up for you.

Please let your teacher know so that they are aware and can help remind your child when to leave.

Your child will come to the office a few minutes before pickup time to be signed out and then wait.

Please ring the door bell and let us know who you are and who you are picking up and we will pop them out he front door.

A gentle reminder that classrooms and schools are busy places and at times teachers and staff may not be able to send your child down in advance. Please give yourself enough time for unexspected delays.

### Aggie's Jingle Jangle Jamboree

Our Agnes Davidson students are excited to be hosting Aggie's Jingle Jangle Jamboree! After school on De-

cember 17th you can anticipate a video being sent to your child's Teams account. You will have access to the entire school's performances in a lovely video. A big thank you to our staff who are working tirelessly to provide a wonderful year for our students both online and in person. We are grateful for a staff and community who have such wonderful CAN-DO ATTITUDES! Your teacher will provide instructions closer to the date on how to access the video.



\*\*Thank you for not distributing the event to other family and community members\*\*

# 2021/2022 Early Education and Kindergarten Registration

Information regarding Early Education and Kindergarten registration will occurring over a different timeline this year. When available we will be sharing more information about registration timelines for the 2021/2022 school year. Rest assured that the information will be shared in multiple ways ensuring that everyone is aware.

Thank you for your eagerness to join our school community! Once registration is open, we will communicate with our families.

A friendly reminder that the North Alley is a **No Parking/No Stopping Zone.** Please be advised that the City of Lethbridge does patrol the alley and tickets as necessary. Barriers that are in place are for student safety.

Parking

Thank you for your cooperation and for helping keep our kids safe!

Gratitude

Our students expressions of gratitude are exploding! The children have been enjoying reflecting on what they are thankful for and hearing their gratitude shared with our school community on our morning announcements.

As in years past it is also important for students to hear their role models practice and express their gratitude. Please email

megan.cummins@lethsd.ab.ca with your reflections. Your gratitude will be written on one of our spiffy slips and it will be added to our Gratitude Bulletin Board under the Community Section.

Research shows that expressing gratitude is good for both your physical and mental health. Thank you for taking a minute to send Megan Cummins a quick email.

# **Report Cards**

See attached for instructions on how to create a Power School Account if you have not already done so. You will need an account to access the digital report card.

Students who pivoted will find their report card in your Power School account under Archive.

From OUR Agnes Davidson family to YOURS wishing you all a safe and happy holiday!

ELEVES













Sun	Mon	Tue	Wed	Thu	Fri	Sat
		<i>I</i> Angel Tree Toy Drive Campaign ( Nov. 23-Dec. 17)	2	3	4 Digital Report Cards Released Aggie's Brew Cut Off	5
6	7	8 LOTG-el Greco Res- taurant	9	10	11	12
13	<i>14</i> Pajama Day Classroom Carols (Dec-14-18)	15 Tinsel Tuesday (wear anything sparkly)	<i>16</i> Red and Green Day	<i>17</i> Aggie's Brew Delivery Hat and Headband Day Angel Tree Toy Drive Campaign Ends Aggie's Jingle Jan- gle Jamboree video released	18 Sweater Day	19
20	21	22	23	24	25	26
27	28	29	30	At Home Learning January 4th-8th See https:// www.lethsd.ab.ca/ for the most up to date information		January 19-20 On January 19th (for last names starting from A-M) and January 20th (last names N-Z), order pizza from Panago Pizza at #30 2667 Scenic Dr. N. between 11am-11pm. A portion of all sales from those 2 days will be donated






DECEMBER 2020





# Hello, Lethbridge School Division staff and families!

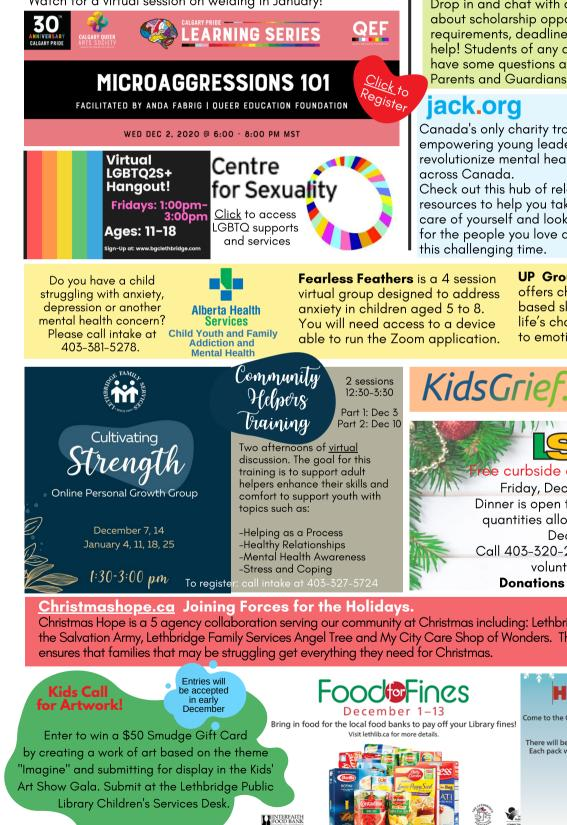
Welcome to the December issue of THE LOOP! As 2020 comes to a close, we hope THE LOOP connects you with the community supports and services you may require during these unprecedented times. We are in this together; lean in to one another and seek connections in new and creative ways.





Visit CAREER TRANSITIONS for information about our VIRTUAL CAREER EXPLORATION sessions. The occupation of data scientist will be showcased on Wednesday, January 27th. If you enjoy math and coding, and if you are interested in exploring future career opportunities in the Tech sector, this session is for you.

Watch for a virtual session on welding in January!



# **Planning for your future?**

Keep up to date with post-secondary, scholarship and career information on our LethSD Career Services Page. Questions? Career Practitioners are no longer a part of high school counselling teams; your school counsellor can help you.



University of Lethbridge

**Virtual Information Session** December 9th 5:30-7:30

https://uleth.zoom.us/j/9556547558

Drop in and chat with a uLethbridge rep to learn more about scholarship opportunities, program requirements, deadline information and application help! Students of any age can use this opportunity to have some questions answered about post secondary. Parents and Guardians welcome!

Canada's only charity training empowering young leaders to revolutionize mental health Check out this hub of relevant

resources to help you take care of yourself and look out for the people you love during

Community CES Education Services



**Education for Parents and** Caregivers December 1 @ 6:30

Join expert panelists to discuss coping skills, balance and resiliency which can serve us and our children well through the COVID-19 pandemic. CLICK HERE to register.

**UP Group** is our introductory group that offers children and youth evidence based skills to help manage many of life's challenges and difficulties related to emotions and mental health.



Christmas Hope is a 5 agency collaboration serving our community at Christmas including: Lethbridge Food Bank, Interfaith Food Bank, the Salvation Army, Lethbridge Family Services Angel Tree and My City Care Shop of Wonders. The Christmas Hope partnership

> **Holiday Crafting** Come to the Crossings Branch during the holiday season where kids can pick up a holiday craft pack. There will be four different packs with one being released each week Each pack will contain supplies to make a fun holiday craft at home.

Join the holiday fun: Nov. 28 – Dec. 4 | Dec. 5 – Dec. 11 Dec. 12 – Dec. 18 | Dec. 19 – Dec. 24

Craft packs will be also be available through Curb Side Pick Up. Supplies are limited.



How to Create a PowerSchool Account

Note: This guide is intended for parents/guardians with students that currently attend Lethbridge School Division.

### **INDEX**

- i. How to create a PowerSchool Account
- ii. How to Access Report cards
- iii. How to view Teacher Comments

# How to Create a PowerSchool Account

**STEP 1**– Open your internet browser and navigate to the following address: <u>https://ps.lethsd.ab.ca</u>

### **STEP 2**- Click on **Create Account**

PowerSchool			
Sign In Create Account			
Select Language	English		
Username			
Password			
Forgot Usern	name or Password?		
	Sign In		

STEP 3- Complete the Create Parent Account form

PowerSchool					
Create Parent Account					
Parent Account Details					
First Name					
Last Name					
Email					
Desired Username					
Password					
Re-enter Password					
Password must:	•Be at least 7 characters long				
Link Students to Account					

**STEP 4**- Complete the **Link Students to Accounts** form. The **Access ID** and **Access Password** can be obtained from your school office.

Link Students to Account					
Enter the Access ID, Access Password, and Relationship for each student you wish to add to your Parent Account					
1					
Student Name	1				
Access ID					
Access Password					
Relationship	Choose 🔻				

Note: You must have a minimum of one student linked to your account.

**STEP 5**- Click on **Enter** (*Located at the bottom of the form*) to submit.

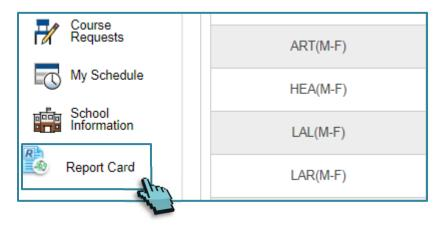
# How to Access your child's Report Card

**STEP 1**– Navigate to the Parent Portal by using the following address: <u>http://ps.lethsd.ab.ca</u>

**STEP 2**- Log in with your **Parent account** 

PowerSchool					
Student and Parent Sign In					
Sign In Create Account					
Select Language	English				
Username	1				
Password					
Forgot Username or Password?					
	Sign In				

**STEP 3-** Click on the **Report Card** button (located in the bottom left side of the screen)



### **STEP 4**- Click on **Generate Report.**

Report Card
Payant, Lincoln Regis-Grant
Current Report Term T1 •
Double-Sided
Printing Date 5/28/2019
Generate Report

**Printing Tip**: After generating a report card, press CTRL+P to open your browser's printing options (Microsoft Windows)

# How to view Teacher Comments

**STEP 1**– Navigate to the Parent Portal by using the following address: <u>http://ps.lethsd.ab.ca</u>

- **STEP 2** Log in with your **Parent account**
- **STEP 3** Click on **Teacher Comments** (Located on the left side of the screen)
- NOTE: Teacher comments will be displayed next to each course in the Comments column.